











OPT

ACTIVELY FUNCTIONS TO ACHIEVE EXCELLENT STABILITY

Prevents load spills by controlling tilt angle and tilt speed according to the height of the lift.

- Active Mast Front-tilt Angle Control
- Active Mast Tilt Speed Control

Controls turn speed and limits maximum traveling speed, according to the status of the vehicle.

- Automatic Vehicle-speed Control
- Automatic Turn-speed Control









Supports smooth and accurate operations through operator-friendly load-handling and traveling controls.

- Automatic Fork-leveling Control
- Active Steering Synchronizer

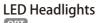
Adds a visual alert of the forklift's presence.



NEW LED Blue Light OPT

Brighter and more durable, with low energy consumption.







LED Rear Combination Lights
LED Rear Working Light OPT
LED Yellow Beacon OPT





MANAGEMENT SUPPORT

Achieves a more-secure and disciplined work environment through customized features to manage your forklifts and operators.





NEW Orange Seat Belt OPT

NEW Seat Belt Interlock System OPT

Note: When this option is selected, the color of the seat belt will be orange.



Warns by visual indicator and sounds if impact is detected.

Shock Sensor OPT





Visualizes a wide range of data such as vehicle operations by each operator, detected shocks and battery usage.

NEW I Site OPT

(Telematics with POC)



Prevents use by unauthorized persons, and allows customized vehicle settings.

PIN*-code Entry System OPT
*Personal Identification Number

High-visibility display enabling a variety of vehicle settings as well as showing necessary information on the vehicle.

Standard Display



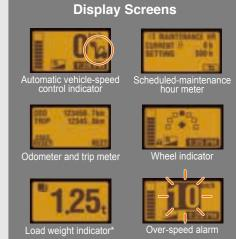
- Overheat warning indicator
- Power-select function indicator
- Parking brake warning indicator
- Hour meter and more

Multifunction Display OPT



- Digital speedmeter
- Wheel indicator
- Load weight indicator * and more

*Available on Deluxe Multifunction Display OPT



Enables an operator to handle loads, or switch directions without even taking the hands off the steering wheel. Effortless, fingertip controls reduce fatigue and ensure a comfortable posture.



Mini Lever OPT / Joystick OPT

OUTSTANDING OPERABILITY

Great comfort to get more work done with less effort by the operator.

Makes everyday work stress-free with easy entry and exit.



Large Assist Grip / Wide Step



Self-stowing Parking Brake

Comfortable features to help you get through long working times.



Small-diameter Steering Wheel



ORS* Seat with Suspension *ORS: Operator Restraint System

Stops and then descends at a constant speed when the accelerator is released on slopes.



Anti-rollback

Small-diameter Steering Wheel

Assist Grip 1

Self-stowing Parking Brake 2

Wide Step 1

Large

Enables outdoor operations in all weather.

TOYOTA



Features and equipment may vary depending on market

LED Rear

WEW Combination Lights

Rear Pillar Assist Grip

ORS Seat with Suspension OPT

High Water Resistance (Equivalent to IPX4)







Quick and easy battery exchange for even more efficient work.

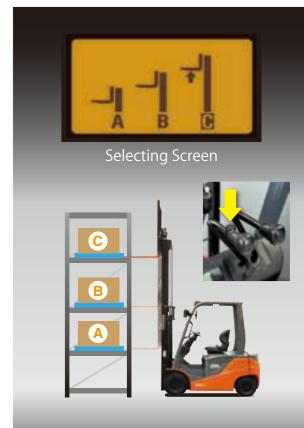


Battery Side-out OPT



Battery Roll-out OPT

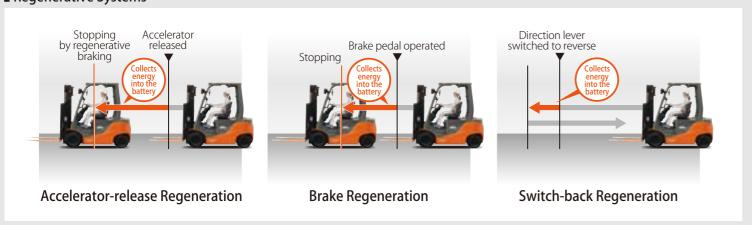
Positions your lift height with a single touch of the button.



Height Selector OPT

Realizes long operating times with efficient energy recovery.

- Auto Power-off Function
- Regenerative Systems



S mode achieves both long operating times and comfortable operations.

H mode is also available for demanding operations.



Power Select Function

For operators who want more travelling power only on slopes without adjusting power mode through multi-function display.



NEW Slope Sensing Auto Power Mode Selector OPI